Survey Report

Student Technology Survey

Date: Oct 1, 2009

Report Range: Responses from Oct 28, 2008 to Oct 1, 2009

1. Classification:

COUNT: 72 of 72 (100.0%)

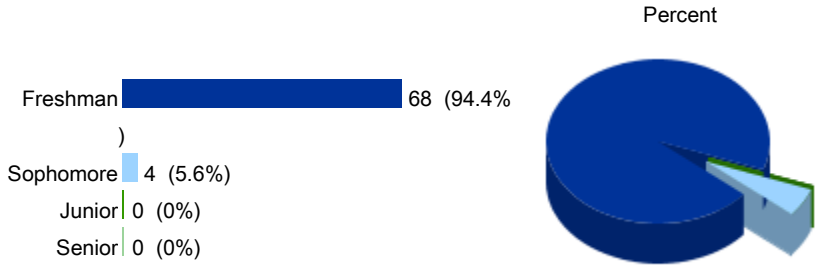

2. Gender:

COUNT: 71 of 72 (98.6%)

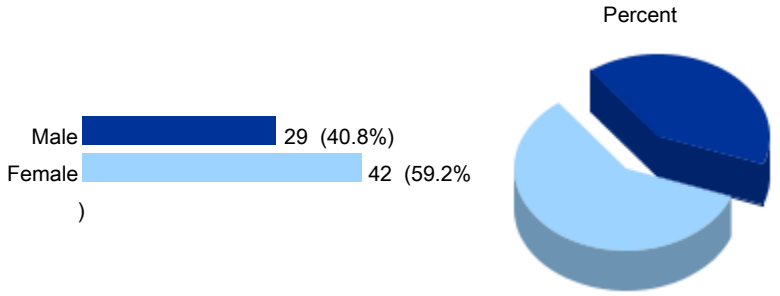

3. Do you own a computer here on campus?

COUNT: 72 of 72 (100.0%)

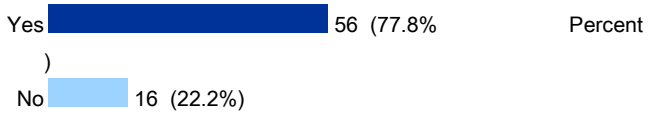

4. How often do you use a computer?

COUNT: 72 of 72 (100.0%)

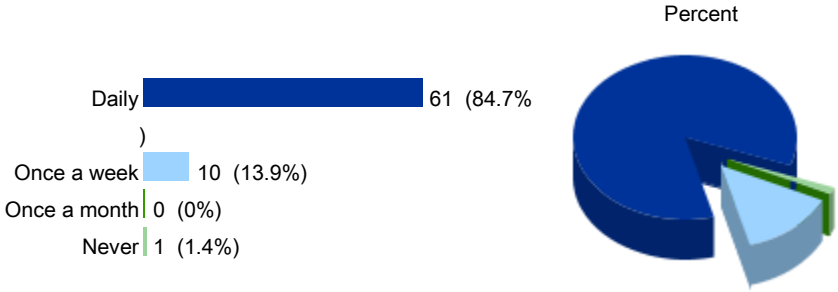

5. How often do you use a word processor (Microsoft Word, Word Perfect, etc)?

COUNT: 71 of 72 (98.6%)

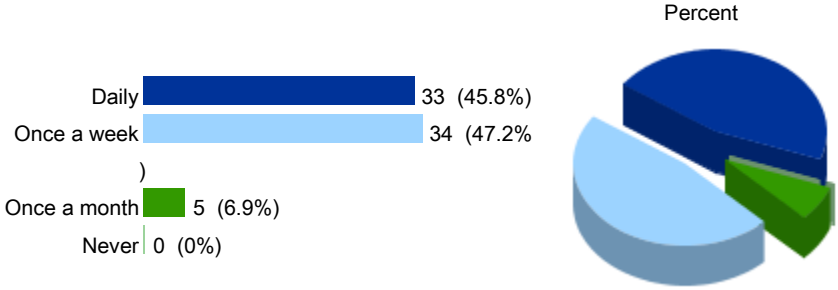

6. How often do you use a spreadsheet program (Microsoft Excel, Lotus 123, etc)?

COUNT: 71 of 72 (98.6%)

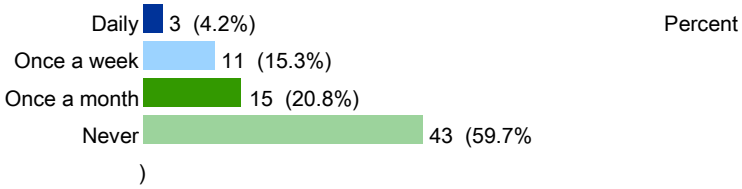

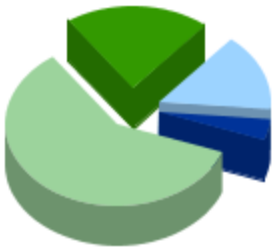

7. How often do you use a presentation program for your class assignments (Microsoft Power Point, etc)?

COUNT: 72 of 72 (100.0%)

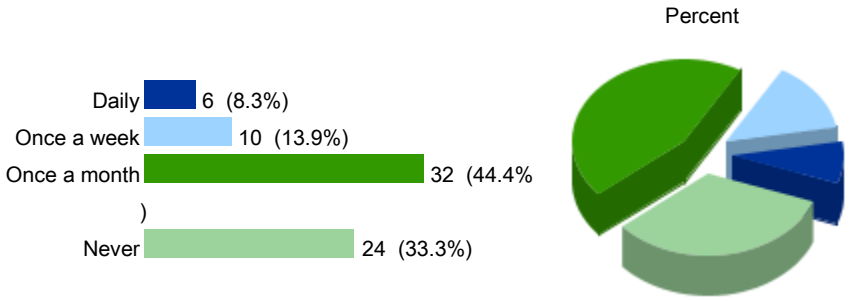

8. How often do you use electronic mail (e-mail)?

COUNT: 72 of 72 (100.0%)

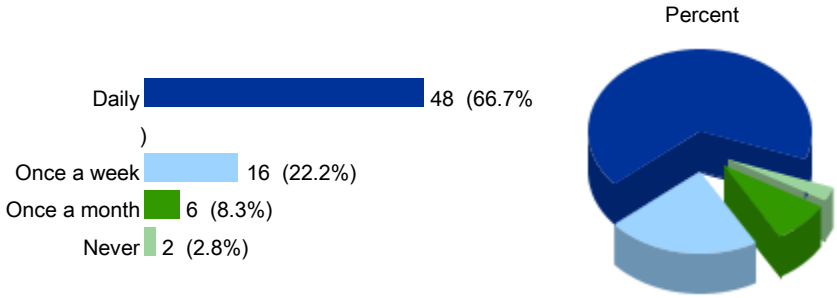

9. How often do you use the Internet?

COUNT: 72 of 72 (100.0%)

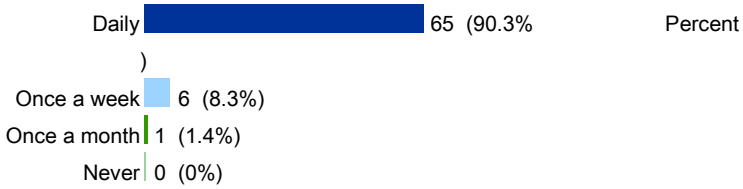

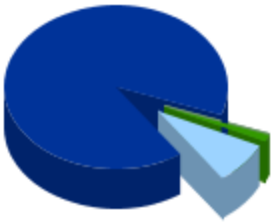

9. Do you study better during the day or at night?

COUNT: 71 of 72 (98.6%)

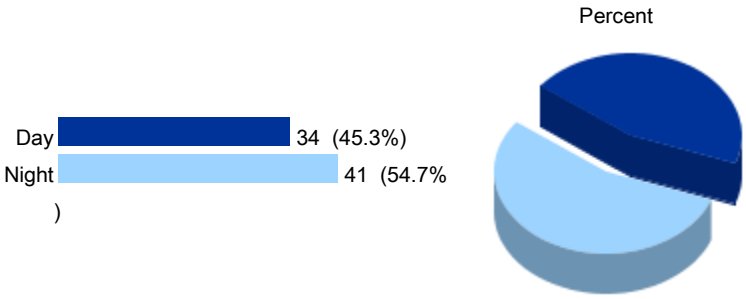

10. Would you check out a pre-recorded class lectures from the library and complete the assignment given?

COUNT: 72 of 72 (100.0%)

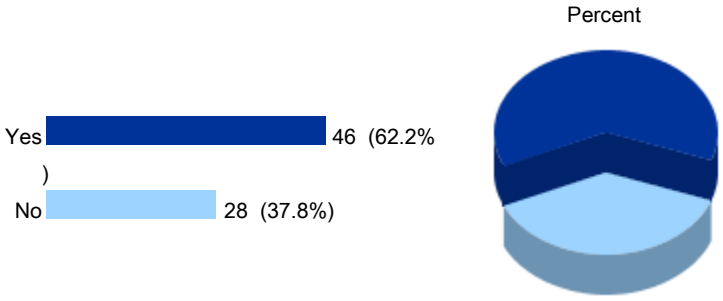

11. How many instructors require you to check CAMS for assignments, announcments, etc.?

COUNT: 71 of 72 (98.6%)

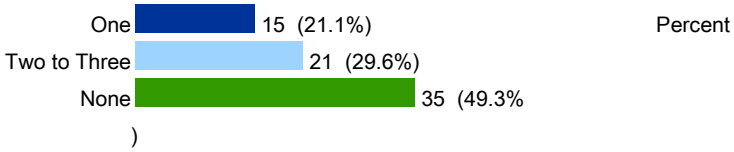

12. How often do you check your CAMS per week?

COUNT: 72 of 72 (100.0%)

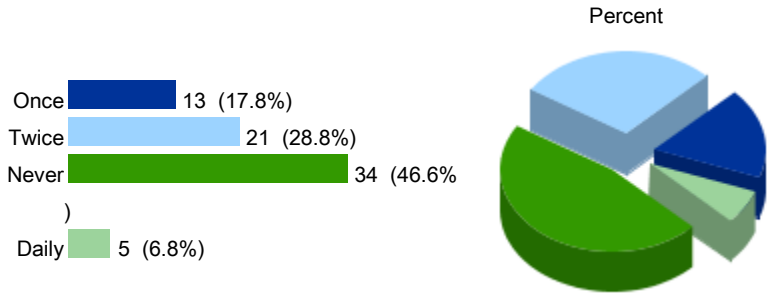

13. Check the technology tool you have knowledge of developing?

COUNT: 69 of 72 (95.8%)

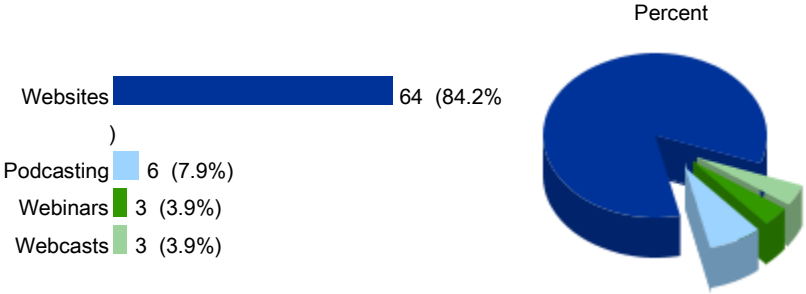

14. How often do you use the computers in the library?

COUNT: 72 of 72 (100.0%)

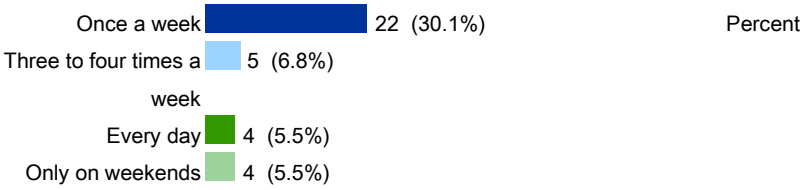

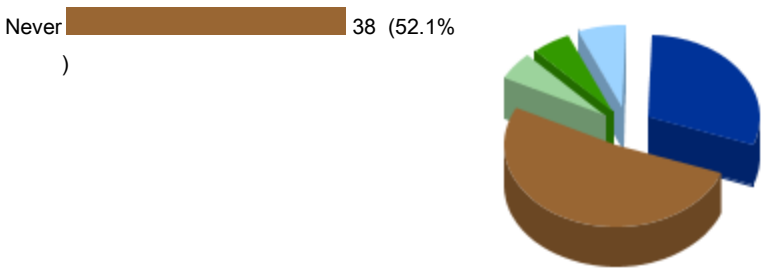

15. Check the following technology based services you have used in the library?

COUNT: 56 of 72 (77.8%)

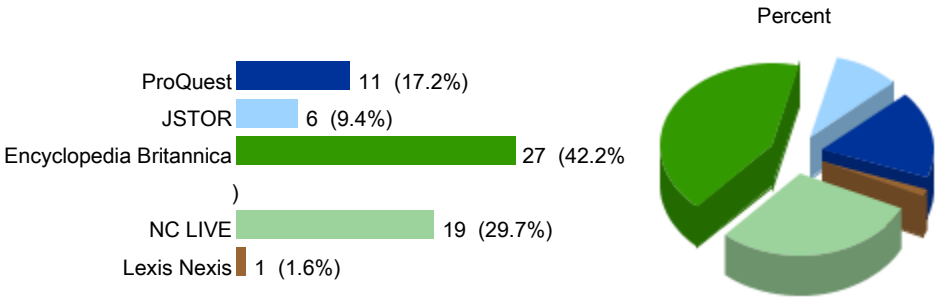

16. Have you received assignments directing you to use the library as a resource?

COUNT: 71 of 72 (98.6%)

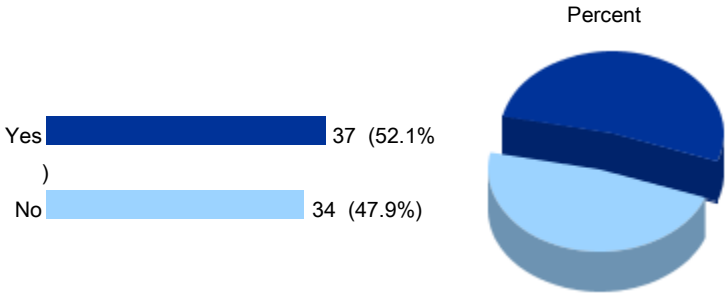

17. How often to do you use the computer labs on campus?

COUNT: 72 of 72 (100.0%)

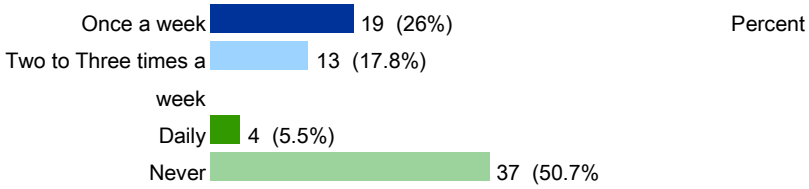

)